
LUBRICATION SCIENTIFICS, LLC

THE RIGHT PRODUCTS. THE RIGHT VALUES. THE RIGHT CHOICE.



LMX SERIES PROGRESSIVE DIVIDER VALVE SYSTEMS

MEDIUM OUTPUT VALVES—CRITICAL MONITORING—ACCESSORIES





LMX SERIES—HIGH OUTPUT, SERIES PROGRESSIVE, TRADITIONAL DIVIDER VALVES

BENEFITS & FEATURES PRODUCT DESCRIPTION HEAVY DUTY, HIGH OUTPUT, SERIES PROGRESSIVE TRADITIONAL HIGH OUTPUT DIVIDER VALVE **DIVIDER VALVE CARBON STEEL CONSTRUCTION** (316 STAINLESS STEEL UPON SPECIAL ORDER) CARBON STEEL CONSTRUCTION, STAINLESS STEEL AVAILABLE BY SPECIAL ORDER CAN ACCOMMODATE PRESSURES UP TO 3000 **PSI** LARGE FOOTPRINT, STANDARD PRESSURE, 3000 PSI USE FOR HEAVY INDUSTRY APPLICATIONS ROHS COMPLIANT CLEAR ZINC PLATING INTERNAL 316 STAINLESS STEEL OUTLET CHECK **VALVES** STAINLESS STEEL CAPS AND MOUNTING BOLTS DESIGNED FOR OIL AND GREASE INCLUDED CAN LUBRICATE 1 TO 20 LUBE POINTS GASKETS SUPPLIED WITH EACH VALVE AND END PRECISE LUBRICANT FLOW TO LUBE POINTS

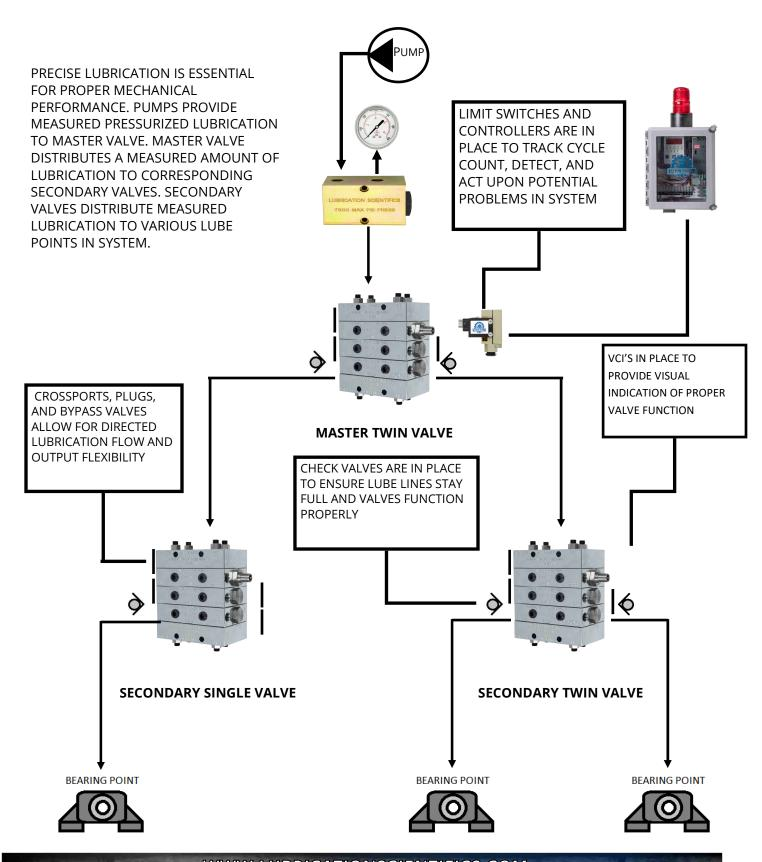
READY FOR IMMEDIATE SHIPMENT

MADE IN



WWW.LUBRICATIONSCIENTIFICS.COM

FUNCTION ILLUSTRATION & SPECIFICATIONS



WWW.LUBRICATIONSCIENTIFICS.COM

ORDERING INFORMATION & PART NUMBERS

CARBON STEEL DIVIDER VALVES STAINLESS STEEL VALVES AVAILABLE BY SPECIAL ORDER

STANDARD PACK: 1 EACH					
SINGLE OUTPUT		TWIN	TWIN OUTPUT		
OUTPUT PER CYCLE	PART NUMBER	OUTPUT PER CYCLE	PART NUMBER		
.050 CI .820 CC	131-025S	.025 CI .410 CC	131-025T		
.100 CI 1.639 CC	131-050S	.050 CI .820 CC	131-050T		
.150 CI 2.459 CC	131-075S	.075 CI 1.230 CC	131-075T		
.200 CI 3.278 CC	131-100S	.100 CI 1.639 CC	131-100T		
.250 CI 4.098 CC	131-125S	.125 CI 2.049 CC	131-125T		
.300 CI 4.917 CC	131-150S	.150 CI 2.459 CC	131-150T		

SUPPLIED WITH GASKET

ADD SUFFIX -RHCIP TO VALVE PART NUMBER TO ADD RIGHT HAND CYCLE INDICATOR PIN

CARBON STEEL MANIFOLD COMPONENTS

STANDARD PACK: 1 EACH		
PART DESCRIPTION	PART NUMBER	
INLET—3/8-18 NPSF INLET PORT	131-INL-US	
INLET—3/4-16 SAE INLET PORT	131-INL-SAE	
END (ALL)	131-END	

SUPPLIED WITH GASKET



ORDERING INFORMATION & PART NUMBERS



TIE RODS—REQUIRED FOR STEEL VALVES 4 TIE RODS REQUIRED PER VALVE ASSEMBLY

STANDARD PACK: 4 EACH		
PART DESCRIPTION	PART NUMBER	
3 SECTION VALVE ASSEMBLY	131-TR3	
4 SECTION VALVE ASSEMBLY	131-TR4	
5 SECTION VALVE ASSEMBLY	131-TR5	
6 SECTION VALVE ASSEMBLY	131-TR6	
7 SECTION VALVE ASSEMBLY	131-TR7	
8 SECTION VALVE ASSEMBLY	131-TR8	
9 SECTION VALVE ASSEMBLY	131-TR9	
10 SECTION VALVE ASSEMBLY	131-TR10	

FRONT CROSSPORT KITS

STANDARD PACK: 1 EACH			
PART DESCRIPTION	PART NUMBER		
2 VALVES, 1 OUTPUT	131-303-413		
3 VALVES, 1 OUTPUT	131-303-414		
4 VALVES, 1 OUTPUT	131-303-415		

REPLACEMENT CLOSURE PLUGS & GASKETS


STANDARD PACK: 10 EACH		
PART DESCRIPTION	PART NUMBER	
OUTLET PLUG, 1/4-18 NPTF	A-250-A	
PISTON BORE CLOSURE PLUG WITH VITON O-RINGS	132-A-001-303	
GASKET—ALL VALVES/INTERMEDIATES, ENDS	131-GSK	

ORDERING INFORMATION & PART NUMBERS ADDITIONAL ACCESSORIES FOR LUBE SYSTEM INSTALLATIONS

RESET INDICATORS COME STANDARD WITH 1/8" THREAD. LMX PORTS ARE 1/4" THREAD, ADAPTER IS REQUIRED FOR EACH RESET INDICATOR FOR THE SERIES VALVE.

CHECK VALVES—OCV SERIES

OUTLET TYPE WITH SINGLE BALL CHECK VALVES



STANDARD PACK: 5 EACH					
CHECK VALVE DESCRIPTION				PART NUMBER	1
INLET SIZE	OUTLET SIZE	BALL OPEN PSI / BAR	303 STAINLESS	316 STAINLESS	ADAPTER REQUIREMENTS
1/4"NPTF (M)	1/4" NPSF (F)	35 / 2 41	OCV-303-250R-35	OCV-316-250R-35	TURE FITTING

PERFORMANCE RESET INDICATORS W/ MEMORY

STANDARD PACK: 5 EACH	1/8 NPSF O-RING CONNECTION		
ITEM DESCRIPTION	303 STAINLESS	316 STAINLESS	
1,000 PSI	303-P1000	316-P1000	
69 BAR			
1,500 PSI	303-P1500	316-P1500	
103 BAR			
2,000 PSI	303-P2000	316-P2000	
138 BAR			
2,500 PSI	303-P2500	316-P2500	
172 BAR			
3,000 PSI	303-P3000	316-P3000	
207 BAR			
3,500 PSI	303-P3500	316-P3500	
241 BAR			
5,000 PSI	303-P5000	316-P5000	
345 BAR			
LINCOLN® STYLE INDICATOR ADAPTER	303-PI-ADP-L	316-PI-ADP-L	



NOTE: PERFORMANCE INDICATORS ARE COMPATIBLE WITH TRABON® STYLE DIVIDER VALVES ONLY

WWW.LUBRICATIONSCIENTIFICS.COM

ORDERING INFORMATION & PART NUMBERS ADDITIONAL ACCESSORIES FOR LUBE SYSTEM INSTALLATIONS

PROXIMITY SWITCHES

STANDARD PACK: 1 EACH				
ITEM DESCRIPTION	VALVE ADAPTER	PART NUMBER	MAX PSI	HAZARD RATING
PROXIMITY SWITCH, 3 PIN MINI-QUICK DISCONNECT	LMY/LMYD	L527251-1312	7,500 PSI	NOT RATED
FROMINITY SWITCH, S FIN WINN-QUICK DISCONNECT	LMX/LMXP L527251-1312	L32/231-1312	517 BAR	NOTRATED
PROXIMITY SWITCH, 4 PIN MINI-QUICK DISCONNECT	LMX/LMXP	L527112-1312	7,500 PSI	NOT RATED
PROXIMITY SWITCH, 4 PIN MINI-QUICK DISCONNECT	LIVIAV LIVIAF	L32/112-1312	517 BAR	NOTRATED
PROXIMITY SWITCH, 5 PIN MINI-QUICK DISCONNECT	LMX/LMXP	L527111-1312	7,500 PSI	NOT RATED
1 NOXIMITT SWITCH, STIN MINIPQUICK DISCONNECT	LIWIXV LIWIXI	L32/111-1312	517 BAR	NOTRATED
			7,500 PSI	CLASS I, GROUPS A,B,C,D
PROXIMITY SWITCH, EXPLOSION PROOF, 1/2" NPT WITH LEADS	LMX/LMXP	L527431-1312	517 BAR	CLASS II, GROUPS E,F,G
			JI/ DAK	CLASS III

PROXIMITY CABLES

STANDARD PACK: 1 CABLE		
ITEM DESCRIPTION	12' CABLE PART NUMBER	
12' 3 PIN CABLE	L527251-CBL12	
12' 4 PIN CABLE	L527112-CBL12	
12' 5 PIN CABLE	L527111-CBL12	





LIMIT SWITCHES

STANDARD PACK: 1 EACH		
ITEM DESCRIPTION	PART NUMBER	
LIMIT SWITCH ASSEMBLY, SPDT	LSW-001	
LIMIT SWITCH ASSEMBLY, DPDT	LSW-002	



CYCLE VERIFICATION DEVICES

STANDARD PACK: 1 EACH	
ITEM DESCRIPTION	PART NUMBER
STAINLESS STEEL VISUAL CYCLE INDICATOR	VCI-437-1312



WWW.LUBRICATIONSCIENTIFICS.COM

ORDERING INFORMATION & PART NUMBERS ADDITIONAL ACCESSORIES FOR VERIFYING LUBRICATION SYSTEM FUNCTION

CONTAMINATION IS THE ENEMY OF RELIABILITY

THE DIRT TRAP IS THE ANSWER



DIRT TRAP FILTER

STANDARD PACK: 1 EACH		
FILTER RATING PLATED CARBON S		
	7,500 PSI / 517 BAR	
5 MICRON	DTFA-005-O	
10 MICRON	DTFA-010-O	
25 MICRON	DTFA-025-O	
150 MICRON 100 MESH	DTFA-100-G	
420 MICRON 40 MESH	DTFA-040-G	

DIRT TRAP REPLACEMENT ELEMENT

STANDARD PACK: 1 EACH			
FILTER RATING	PART NUMBER		
5 MICRON	DT-EL-002-005MIC		
10 MICRON	DT-EL-002-010MIC		
25 MICRON	DT-EL-002-025MIC		
150 MICRON	DT-FL-002-100M		
100 MESH	D1-EL-002-100W		
420 MICRON	DT 51 002 40M		
40 MESH	DT-EL-002-40M		

NOTE: REPLACEMENT ELEMENTS ARE COMPATIBLE WITH BOTH THE CARBON STEEL AND 2024 ALUMINUM MODELS.



WWW.LUBRICATIONSCIENTIFICS.COM

ORDERING INFORMATION & PART NUMBERS ADDITIONAL ACCESSORIES FOR LUBE SYSTEM INSTALLATIONS

ANCHOR BLOCKS

STANDARD PACK: 5 EACH					
PRODUCT DESCRIPTION	CARBON STEEL	303 STAINLESS STEEL	316 STAINLESS STEEL		
4 WAY CROSS					
1/8 NPSF (X4)	L509189-000	L509189-303	L509189-316		
9/32 MTG HOLE					
4 WAY CROSS					
1/4 NPSF (X4)	L509188-000	L509188-303	L509188-316		
9/32 MTG HOLE					
5 WAY CROSS					
1/4 NPSF (X4)					
1/8 NPSF (X1)	L509190-000	L509190-303	L509190-316		
9/32 MTG HOLE					
2 WAY STRAIGHT					
1/8 NPSF (X2)	L509180-000	L509180-303	L509180-316		
9/32 MTG HOLE					
2 WAY STRAIGHT					
1/4 NPSF (X2)	L509185-000	L509185-303	L509185-316		
9/32 MTG HOLE					
90 DEGREE ELBOW					
1/8 NPSF (X2)	L509170-000	L509170-303	L509170-316		
9/32 MTG HOLE					
90 DEGREE ELBOW					
1/4 NPSF (X2)	L509175-000	L509175-303	L509175-316		
9/32 MTG HOLE					









WWW.LUBRICATIONSCIENTIFICS.COM

LMX FEEDER PART NUMBER ORDERING GUIDE

LMX-XXX-XXXXXX

LMX-XXX-XXXXXX			
INSTALLED ACCESSORIES	P/N		
NO INTERNAL CHECK VALVES	Х		
EXTERNAL CHECK VALVES	С		
PERFORMANCE INDICATORS	Р		
PERFORMANCE INDICATORS & CHECK VALVES	В		

LMX-XXX-XXXXXX		
NUMBER OF SECTIONS	P/N	
THREE	3	
FOUR	4	
FIVE	5	
SIX	6	
SEVEN	7	
EIGHT	8	
NINE	9	
TEN	10	

LMX-XXX-XXXXX			
VALVE SIZE	P/N		
BYPASS SECTION	ВР		
.025 CU. IN.	25		
.050 CU. IN.	50		
.075 CU. IN.	75		
.100 CU. IN.	100		
.125 CU. IN.	125		
.150 CU. IN.	150		

^{*}LINCOLN® IS A REGISTERED TRADEMARK OF LINCOLN® INDUSTRIAL GRACO® IS A REGISTERED TRADEMARK OF GRACO® TRABON® IS A REGISTERED TRADEMARK OF GRACO® FARVAL® IS A REGISTERED TRADEMARK OF BIJUR DELIMON INTERNATIONAL

LMX-XXX-XXXXXX		
TYPE OF SECTION		
TWIN	Т	
SINGLE, RH OUTLET	S	
SINGLE, LH OUTLET	L	
TWIN, CIP RIGHT	В	
SINGLE, CIP RIGHT, RH OUTLET	С	
SINGLE, CIP RIGHT, LH OUTLET	D	
TWIN, PROXIMITY SWITCH RIGHT	Е	
SINGLE, PROXIMITY SWITCH RIGHT, RH OUTLET	F	
SINGLE, PROXIMITY SWITCH RIGHT, LH OUTLET	G	
TWIN, CIP LEFT	Н	
SINGLE, CIP LEFT, RH OUTLET	J	
SINGLE, CIP LEFT, LH OUTLET	K	
TWIN, PROXIMITY SWITCH LEFT	М	
SINGLE, PROXIMITY SWITCH LEFT, RH OUTLET	N	
SINGLE, PROXIMITY SWITCH LEFT, LH OUTLET	Р	

LMX-XXX-XXXXXX				
CROSSPORT OPTION	P/N			
RIGHT SIDE	CR			
LEFT SIDE	CL			
BOTH SIDES	СВ			

MOUNTING INFORMATION & SPECIFICATIONS

NUMBER OF	DIMEN	SION A	DIMENSION B		DIMENSION C	
020110110	inch	mm	inch	mm	inch	mm
3	4.938	125.43	5.500	139.70	6.625	168.27
4	6.038	153.37	6.600	167.64		196.85
5	7.138	181.31		195.58	8.875	
6	8.238	209.25			10.000	
/		237.19	9.900	251.46	11.125	
8	10.438		11.000	279.4	12.250	311.15
У	11.538	293.07		307.34	T3.375	
10	12.638	321.01	13.100	332.74	14.500	368.30

SPECIFICATIONS

MATERIAL: ZINC PLATED STEEL, SS316

MAX CYCLE RATE (OIL) 60 CPM

MAX PRESSURE: 3000 PSI

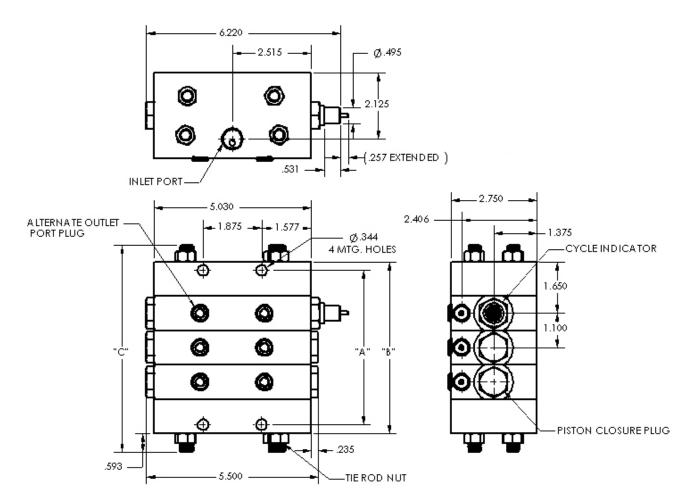
APPLICATION: OIL & GREASE

TORQUE SPECIFICATIONS

TIE ROD NUT: 30 FT/LBS

VALVE MOUNTING BOLTS: 12-13 FT/LBS

ALT. OUTLET PORTS: 8-9 FT/LBS
PISTON CLOSURE PORT: 22-24 FT/LBS



LUBRICATION SCIENTIFICS, LLC - CENTRALIZED LUBRICATION SYSTEMS

NOTES

WWW.LUBRICATIONSCIENTIFICS.COM

CONTACT US

IN THE USA, FIND YOUR STATE IN THE MAP BELOW, LOOK FOR THE REGION ID NUMBER AND FIND THAT NUMBER IN THE CONTACT INFORMATION CHART.



2	Call Factory Direct - 877-452-0157 Call Factory Direct - 877-452-0157	7	Richard Hanley - California - Santa Barbara, Ventura, Los Angeles, Orange, San Bernardino, Riverside, San Diego and Imperial Counties. Nevada - Clark County.
3	Call Factory Direct - 877-452-0157		Cell: 714-625-5539
4	Andy Kromer		Email: rth@lubricationscientifics.com
	Cell: 440-364-4721		California - All Counties not covered by Richard.
	Email: aklub@lubricationscientifics.com		Nevada - All Counties except Clark County.
5	Call Factory Direct - 877-452-0157		' '
6	Cory Walker		Call Factory Direct - 877-452-0157
	Cell: 832-585-7065 Email: c.walker@lubricationscientifics.com		Call Factory Direct - 877-452-0157
			Call Factory Direct - 877-452-0157

Call Factory Direct - 877-452-0157

Outside of the United States

Customer Service (877-452-0157)

- Order status & order entry
- Pricing inquiries
- Part number look-ups
- ♦ Product availability information
- Shipment assistance
- All other general inquires

www.lubricationscientifics.com

- Product information, specifications, literature
- ♦ Locate sales reps and distributors
- Operator & Repair manuals
- ♦ Distributer Information
- Place orders and check current pricing
- ♦ Product Pricing



LUBRICATION SCIENTIFICS, LLC 17651 ARMSTRONG AVE. IRVINE. CA 92614

UNITED STATES OF AMERICA

TOLL FREE TEL: (877) 452-0157, LOCAL TEL: (714) 557-0664, FAX: (714) 546-4564